PMEX UPDATE





The scrip is trading below its 50DMA. The RSI resides at 48.

0	RRENT	RESIDA		BUY	
oiL	DREIVI	RISK	Entry	Stoploss	Take Profit
	75.56	-0.15%	75 - 75.5	74.28	76.8 - 77.74
The second	. The Alice of Control for a	Laurita FODAAA T	l DCI:-		

The scrip is trading below its 50DMA. The RSI resides at 50.

:Malta	GOLD			BUY	
106 559,9	GOLD	RISK	Entry	Stoploss	Take Profit
****	1,969.45	-0.06%	1960 - 1970	1,951.9	1980 - 1985
			<u> </u>		

The scrip is trading below its 50DMA. The RSI resides at 47.

1	GAS	MINON		BUY	
	GAS	RISK	Entry	Stoploss	Take Profit
	2.56	-0.12%	2.45 - 2.5	2.40	2.61 - 2.65

The scrip 4-hourly 50MA support resides at 2.326 while RSI stands at 76.

DREDIT	PLATIN	1104		BUY	
PLATINUM	PLATIN	RISK	Entry	Stoploss	Take Profit
090.0 (9774)	994.0	-0.01%	985 - 987	977.33	998 - 1007

The scrip is trading below its 200DMA. The RSI resides at 33.

	SILVER	013110		BUY	
A FINE	SILVER	RISK	Entry	Stoploss	Take Profit
1 ODECE	23.98	0.13%	23.7 - 23.8	23.50	24.1 - 24.2

The scrip is trading below its 50DMA. The RSI resides at 50.

COPPER	MISTON		BUY	
COPPER	RISK	Entry	Stoploss	Take Profit
3.91	0.35%	3.85 - 3.87	3.82	3.94 - 3.96

Copper Futures has 50DMA support near 3.83. RSI stands at 63.

\wedge	COTTON	DEBUTA		SELL	
(%)	COTTON	RISK	Entry	Stoploss	Take Profit
4	81.24	0.76%	82 - 81.5	82.49	80.5 - 80

The scrip has 50DMA at 82.24. The RSI stands at 43.

DOW	MISTON		BUY	
DOW	RISK HISK	Entry	Stoploss	Take Profit
34,702	-0.02%	34550 - 34600	34,399	34800 - 34900

The scrip has 50DMA support at 33708. RSI stands at 67.


S&P 500	WI THE W	BUY				
3&P 300	RISK	Entry	Stoploss	Take Profit		
 4,426	-0.07%	4400 - 4430	4,378	4480 - 4490		

The index has 50 DMA support at 4174.RSI stands near 66.

^{*} The risk meter is the graphical representation of the probability of the success of the trading signal.

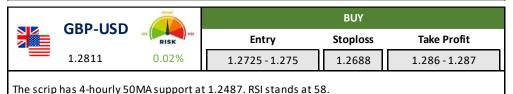
PMEX UPDATE





	USD-JPY	artes a			
	ו אנ-ענט	RISK	Entry	Stoploss	Take Profit
	140.66	0.27%	139.7 - 140.2	139.22	141 - 141.2
The scrip	has 200DMA at	137.23.RSI sta	ands near 64.		

ELID II	CD	BUY						
EUR-U	SD RISK	Entry	Stoploss	Take Profit				
1.0943	-0.02%	1.0878 - 1.09	1.0850	1.1 - 1.1025				
The scrip has 4-hourly 200MA support at 1.0829 while RSI stands at 74.								



Major Headlines

Oil treads water as markets weigh China optimism, Fed uncertainty

a volatile week, as markets weighed optimism over robust demand in top crude importer China against uncertainty over more U.S. interest rate hikes. Crude prices rallied on Thursday, throughput in China rose 15.4% in May from the prior see more...

cuts

Dow futures slip, Adobe adds 3% after earnings

U.S. stock futures were trading slightly lower during Thursday's Oil prices moved little on Friday and were set to close flat after evening deals after major benchmark averages posted a positive session following U.S. Federal Reserve policymakers' decision to pause interest rate hikes. By 7:00pm ET (11:00pm GMT) Dow Jones Futures and Nasdag 100 Futures were down deals, Adobe Systems Incorporated (NASDAQ:ADBE) see more...

Governor Ueda's speech eyed

contrasting expectations for more rate hikes from the Federal the Bank of Japan (BoJ) keeps monetary policy unchanged, as more stimulus measures from top importer China. While gold upside momentum could be the US Dollar's consolidation of saw large swings this week, the yellow metal stayed largely the previous day's heavy losses and a corrective bounce in the within a tight trading range seen over the past month, see more... yields. BoJ keeps the short-term interest rate target at see more...

EUR/USD Price Analysis: Euro struggles within 1.0940-65 key resistance zone, mid-tier EU/US data eyed

EUR/USD treads water around mid-1.0900s during a sluggish early Friday morning in Europe. In doing so, the Euro pair struggles to extend the previous day's run-up, the biggest since early February, while making rounds to a five-week high. That recouping recent losses after data showed that refinery 0.1% apiece while S&P 500 Futures declined 0.2%. In extended said, the pair rallied the previous day as the European Central Bank (ECB) marked a hawkish play to beat see more...

Gold muted on mixed Fed cues, copper boosted by China rate USD/JPY swirls 60 pip high towards 141.00 on BoJ status quo, GBP/USD retreats from multi-day top near 1.2800 ahead of UK/US inflation clues

Gold prices moved little on Friday as markets weighed USD/JPY takes the bids to refresh intraday high near 140.70 as GBP/USD steadies near the highest level in 14 months, making rounds to 1.2780-70 amid early Friday morning in London, as Reserve, while copper was set for a strong weekly finish on expected, during early Friday. Adding strength to the Yen pair's the Cable pair traders await more clues to defend the previous day's heavy rally. That said, the Pound Sterling rose the most in a week while rising for the third consecutive day to refresh the multi-month high see more...

^{*} The risk meter is the graphical representation of the probability of the success of the trading signal.

ECONOMIC CALENDAR



Event	Dates	Time	Currency	Importance	Actual	Forecast	Previous
Industrial Production (YoY) (May)	15-Jun-23	7:00 AM	CNY	High Volatility		4.10%	5.60%
Deposit Facility Rate (Jun)	15-Jun-23	5:15 PM	EUR	High Volatility		3.50%	3.25%
ECB Interest Rate Decision (Jun)	15-Jun-23	5:15 PM	EUR	High Volatility		4.00%	3.75%
Core Retail Sales (MoM) (May)	15-Jun-23	5:30 PM	USD	High Volatility			0.40%
Initial Jobless Claims	15-Jun-23	5:30 PM	USD	High Volatility			261K
Philadelphia Fed Manufacturing Index (Jun)	15-Jun-23	5:30 PM	USD	High Volatility			-10.4
Retail Sales (MoM) (May)	15-Jun-23	5:30 PM	USD	High Volatility			0.40%
ECB Press Conference	15-Jun-23	5:45 PM	EUR	High Volatility			
CPI (YoY) (May)	16-Jun-23	2:00 PM	EUR	High Volatility		6.10%	6.10%

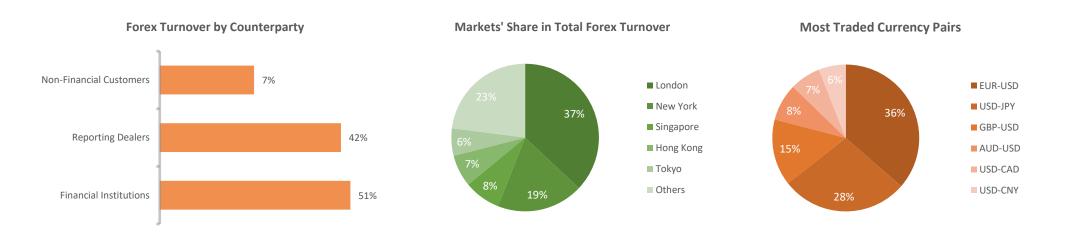
Source: Investing.com

FOREX MARKETS' STATISTICS





Note: This chart shows the normal forex trading times of all the major forex trading centers across the globe in Pakistan Standard Time.



Sources: ACPL Research, Forexmarkethours, Dailyfx, Ig

DISCLAIMER

This report has been prepared by Abbasi and Company (Private) Limited and is provided for information purposes only. Abbasi and Company (Private) Limited (ACPL) is engaged in brokerage business of commodities futures in Pakistan and to provide the trading/ execution facility on Pakistan Mercantile Exchange (PMEX). There is risk of loss in trading in derivatives (futures). The author, directors and other employees of Abbasi and Company (Private) Limited and its affiliates cannot be held responsible for any loss in trading. Futures; futures on margin carries a high level of risk and may not be suitable for all investors. The high degree of leverage can work against the investor/ traders. Before deciding to invest in Commodity derivatives, you should carefully consider your investment objectives, level of experience, and risk appetite. The possibility exists that you could sustain a loss of some or all of your initial investment and therefore you should not invest money that you cannot afford to lose. You should be aware of all the risks associated with futures trading in commodities and other financial products. We take no responsibility for any loss made in investment on any instruments through us. In any event Abbasi and Company (Private) Limited, its affiliates, agents will not be liable to anyone for any loss made or action taken for investment/ trading. Abbasi and Company (Private) Limited, its affiliates, directors and employees cannot be held responsible for any loss in trading due to any problem in connectivity; failure of system; technical problem in the software or any other reason whatever.

All the reports/ recommendations/ trading calls/ opinions are advisory in nature and contains the opinions of the author, which are not to be construed as investment advices. The author, directors and other employees of Abbasi and Company (Private) Limited and its affiliates cannot be held responsible for the accuracy of the information presented herein or for the results of the positions taken based on the opinion

Derivatives trading involve substantial risk. The valuation of the underlying may fluctuate, and as a result, clients may lose their entire original investment. In no event should the content of this research report be construed as an express or an implied promise, guarantee or implication by, or from, Abbasi and Company (Private) Limited that you will profit or that losses can, or will be, limited in any manner whatsoever. Past results are no indication of future performance. The information provided in this report is intended solely for informative purposes and is obtained from sources believed to be reliable. Information is in no way guaranteed. No guarantee of any kind is implied or possible where projections of future conditions are attempted. Investments in securities market are subject to market risks, read all the related documents carefully before investing.

All rights reserved by Abbasi and Company (Private) Limited. This report or any portion hereof may not be reproduced, distributed, or published by any person for any purpose whatsoever. Nor can it be sent to a third party without prior consent of Abbasi and Company (Private) Limited. Action could be taken for unauthorized reproduction, distribution, or publication.

The research analyst, primarily involved in the preparation of this report, certifies that (1) the views expressed in this report accurately reflect his/her personal views about the subject commodity/index /currency pair and (2) no part of his/her compensation was, is or will be directly or indirectly related to the specific recommendations or views expressed in this report.

DISCLOSURE

Following exchange rates are used to convert investment and profit values:

- USD/PKR: 287.37
- JPY/PKR: 2.03

To arrive at our Target Price, Abbasi & Company (Private) Limited uses following methods:

- Technical Analysis
- Fundamental Analysis

Furthermore, profit and returns are inclusive of all expenses including PMEX Fee, ACPL Fee & Sales Tax

RESEARCH DISSEMINATION POLICY

Abbasi & Company (Private) Limited endeavors to make all reasonable efforts to disseminate research to all eligible clients in a timely manner through either physical or electronic distribution such as email, fax mail etc. Nevertheless, all clients may not receive the material at the same time.

PREPARED BY

Muhammad Salman Phone: (+92) 42 38302028 Ext: 116

EXI: 110

Email: salman@abbasiandcompany.com

RESEARCH DEPARTMENT

6 - Shadman, Lahore Phone: (+92) 42 38302028; Ext: 116, 117 Email: research@abbasiandcompany.com web: www.abbasiandcompany.com

HEAD OFFICE

6 - Shadman, Lahore Phone: (+92) 42 38302028 Email: support@abbasiandcompany.com web: www.abbasiandcompany.com